Realistic Affordable Housing Ownership Options. Low Supply in The Marketplace, Huge Demand, and the Home Building Industry and Developers Have Not Responded to This Critical Housing Need That Would Yield Huge Profits

By John S. Baen (baen@unt.edu) and Khue "Kylie" Vo (kylie.vo@unt.edu), 2019 University of North Texas

INTRODUCTION

Home ownership and private investments have been linked to the stability of governments, and the longevity of stable communities, governments and countries. However, the majority of the world's growing population do not own or rent their residences due to the high cost and general lack of affordable supply combined with political constraints shortage of available land, free market forces of limited supply and growing demand for either the purchase or rental of housing. In fact, there is estimated to be 258 million refugees or homeless people in the world (Hill, 2018).

It has been often quoted that the "poor will always be with us" and that home ownership and real estate are the "true basis of wealth". This paper and research consider historic and contemporary efforts and methods to increase the supply and affordability of housing options for both single family and multifamily properties. It also presents community resistance, other roadblock, research and reasons why more affordable housing has not been created.

1

Literature and Research Review on Solving the Low Shortage and

Affordability and Homeless Housing Challenge

The contemporary academic real estate and property related journals have not generally or specifically considered the investment implications and possible opportunities in creating profitable, affordable housing options or solving the shortage of low-cost housing.

We theorize that the reason for this is that low-income housing is most often considered a <u>public policy problem</u> or <u>an urban planning problem</u> and a necessary but reluctant <u>government problem</u>... a public "cost center" rather than a possible free market <u>profit potential opportunity</u>.

The historic academic research and publications on the subject center around <u>urban planning</u>, <u>public policy</u>, federal and local tax credit and <u>enhancements</u> as well as redevelopment of older inner-city fully depreciated or slum areas.

Tillyer and Walter (2019) in the Journal of Crime and Delinquency concluded that inner-city high crime areas are not recommended for new affordable housing developments. The research indicates that "housing developments located in areas with high levels of concentrated disadvantage, low levels of residential stability, and numerous nonresidential land uses will likely have higher levels of crime relative to those located in communities with lower levels of concentrated disadvantaged, higher levels of residential stability, and few nonresidential land uses". Logic depicts that stable suburban, emerging new areas, and lower crime areas are better suited for successful affordable housing options, rather than in the inner-city.

Many references and previous research have found that affordable housing, whether rental or home ownership are generally successful in stable low crime cities and suburbs. However, these area's public and public opinion, area homeowners, and local political power often prevent such projects from being developed without the developer filing federal court cases, which are rare.

Monolithic or predominately middle-upper and middle class or the economically superior residents generally do not embrace, in fact, resist more affordable housing whether rental or for to owner occupants. They worry about crime, efforts of value on their property and in general change.

The increased demand in world markets for affordable housing is apparent and parallel with expanding economies and population increases worldwide. As an example, in rapidly appreciating property markets, such as California, New York and Texas, the rent/buy affordability ratios, financing realties, high traditional home prices and stagnating income levels, make home ownership nearly impossible even at record-low down payment options, easy financing and historically low interest rates. This paper focuses on innovative low-income housing options as well as present obstacles that prevent achievable innovations and products from being created in the marketplace. Contemporary research on related topics include but are limited to the following works:

- Baum-Snow, N. & Marion, J. (2009). The effects of low income housing tax credit developments on neighborhoods. *Journal of Public Economics*, 93 (2009) 654-666
- Howell, K. (2017). Building empowerment in market-based redevelopment: changing paradigms for affordable housing and community development in Washington, DC., *Community Development Journal*, 52(4), 537-590, pp. 573-590
- Palm, M. & Niemeier, D. (2017). Achieving Regional Housing Planning Objective. *Journal of the American Planning Association*, 83(4), DOI: 10.1080/01944363.2017.1368410
- Terblanche, N.S. (1990). Lincoln University, Christchurch, New Zealand. Edited by John S. Baen, Ph.D. Australian Real Estate Educators Conference Proceeding, p. 120
- Terwilliger, J. R. (2018). Solving the Affordable Housing Crisis: The Key to Unleashing America's Potential. *Journal of Affordable Housing and Community Development Law*, 10842268, 2018. Vol. 26 issue 2
- Tighe, J. R. (2010). Public Opinion and Affordable Housing: A Review of the Literature. *Journal of Planning Literature*, 25(1) 3-17

- Tillyer, M. and Walter, R. (2019). Low income housing and crime: the influence of housing development and neighborhood characteristics. *The Journal of Crime and Delinquency*. 67(7).
- Woo, A., Joh, K. & Zandt, S. V. (2015). Unpacking the impacts of the low-income housing tax credit program on nearby property values. *Urban Studies Journal*, 53(2) 2488-2510

Realistic Housing Options and Realties in World Markets

With a worldwide increase in population, it stands to reason that to consider the existing housing options in order to find a sign post, a "snap shot" and acknowledgement of where and under what housing circumstances the majority of the world's population reside.

It is estimated that over 10 million low-income households (defined as households that earn less than 80% of the area median income) in the United States spend more than half of their income on rent. Approximately 53% of these households have at least one household member with a job, 39% of these households are elderly or disabled, and 38% of these households have children (Center on Budget and Policy Priorities, 2015) and (Tillyer/Walter, 2019).

The Supply Side of Affordable Housing, Options and Relative Housing Options and Relative Costs (See Table 1)

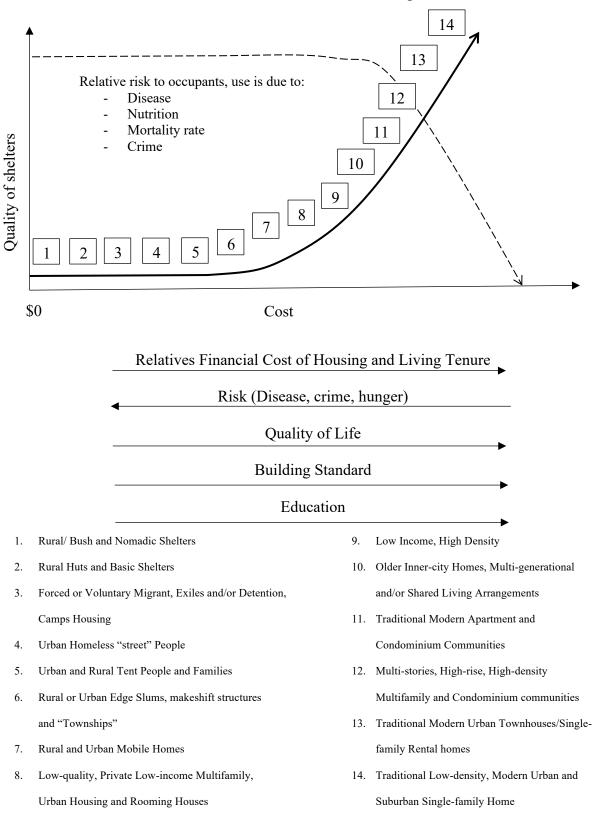
- 1. <u>Rural/ Bush and Nomadic Shelters</u> having no amenities and are generally shortterm in nature and found in less densely populated or rural areas:
 - Africa
 - Southeast Asia

- South America
- <u>Rural Huts and Basic Shelters</u> are after permanent living quarters made from local building materials and having few amenities or utilities – many third-world countries have large numbers of these basic homes (South Africa, etc.)
- Forced or Voluntary Migrant, Exiles and/or Detention Camp Housing, large numbers and concentrations of people and families, in temporary to "medium" term time period
- 4. <u>Urban Homeless "street" People</u> and families having zero shelter or roofs over their heads and sleeping on the street, under tarps or in cardboard shelters
- 5. <u>Urban and Rural Tent People and Families</u> located on public lands, sidewalks, overpasses and private land encroachments:
 - Most major cities in the U.S.
 - Los Angeles has an estimated population that exceeds 39,000 persons
- <u>Rural or Urban Edge Slums, makeshift structures and "Townships"</u> that house large concentrations of people with marginal utilities and low living standards. Examples are as follows:
 - Johannesburg, South Africa
 - Mexico City, Mexico
 - Sao Paulo, Brazil
 - Midland, Texas (rural oil boom camps, North of city)
- 7. <u>Rural and Urban Mobile Homes</u>, manufactured housing and travel trailer communities having high densities of people/acre (20-40 units per acre)

- Low-quality Private Low-income Multifamily, Urban Housing and Rooming <u>Houses</u> are often below "standard" and not maintained or operated according to local and national building codes but generates significant income to owners
- 9. <u>Low Income, High Density Government Subsidized Multifamily Housing or</u> <u>High-rise Residential communities</u>
 - Tenants often pay partial rents based on state income
 - Most major metropolitan area
- 10. <u>Older Inner-city Homes, Multi-generational and/or Shared Living Arrangements</u> to reduce housing costs
- <u>Traditional Modern Apartment and Condominium Communities</u> often have quite high densities and population per acre (20 – 32 units/family)
- Multi-stories, High-rise, High-density Multifamily and Condominium
 <u>communities</u> 5 50 stories and extremely high-density populations per acre
- <u>Traditional Modern Urban Townhomes/Single-family Rental homes</u>8-10 homes/acre
- <u>Traditional Low-density, Modern Urban and Suburban Single-family Homes</u> Rented or Owned by occupants for occupation and investments 3-4 homes per acre.

A comparative and relative housing tenure chart of the above housing options relative to financial costs to occupants and the various and relative environmental or risks to occupy various types of housing are presented in the following table:

Table 1: Relative Housing Options, Realties, and Costs in the World Housing



Markets and Various Risks to the Occupants/Users

The Supply and Demand for the Lowest Cost Residential Options in Housing – Homelessness

In the richest country in the world, the U.S., there is an estimated 552,830 official homeless people (U.S. Census data, 2018, Orokes, 2019, and National Conference on Ending Homelessness, July 2019). Los Angeles County has an estimated 58,936 homeless population (Cowan, 2019). There are documented increases of 30% since 2017 in various California cities.

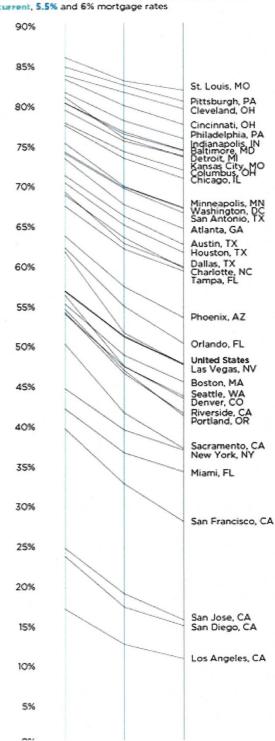
The increases in LA have been attributed to the following:

- Los Angeles is officially accommodating tent cities on public lands and sidewalks
- 2. Favorable California weather and mild winters seem to attract the homeless (also true in Texas and Florida)
- 3. A city homeless tax that generates \$355 million per year for support services (nearly \$10,000 per homeless resident) may actually attract more homeless persons. Their programs appear to focus on services rather than housing the homeless. For \$10,000 per year, homeless people could be housed in private rental or government housing if governments would allow their creation!
- The high cost of all housing opinions, rental units, and market value/affordability of L.A. homes from the top to the bottom of the market are unaffordable

In 2018 L.A. home values, assuming 5.5 - 6% mortgage, rates and prevailing income levels and ratios, only approximately eighteen (18) percent of

all homes are available or affordable for a median-income household. Table 2 also shows affordability for 49 U.S. cities. The rents for lower-tiered homes and rents climbed 6% in 2018 which is the fasted growing need in the housing markets and clearly is a reflection of greater demand and growing demand for a limited supply of houses.

Table 2: Homes Affordability for 49 U.S. Cities 2018



As rates rise, homes fall out of reach Share of homes affordable for a median-income household at current, 5.5% and 6% mortgage rates

With Endless Worldwide Demand and Shortages of Low-Income Housing, What Are the Road Blocks for Public and Private Increased Supply?

Private developers and investors could certainly profit from creating innovations and affordable housing options for the homeless (no income) level to low-income populations, however the political and regulatory climate of nearly all major cities do not want these residents in their cities. Not in my Back Yard, also known as NIMBYism.

However, the continuous "talk" and acknowledgement of an affordable housing crisis is just that... talk.

Reasons or excuses for not allowing or encouraging project either for rent or ownership are as follows:

- <u>Restrictive zoning:</u> Under the excuse of "sound planning" principles and "master planning and plans" preserving the existing "quality of life", "not increasing congestion", "preserving the areas", etc. there is no way to accommodate new projects or conversions of economic depreciated building to housing uses (conversions of old hospitals, jails, shopping centers, warehouses, etc.)
- <u>Cumbersome housing regulations</u> are disguised and designed to exclude renters, minorities, low-income families and smaller apartments and smaller homes from neighborhoods and entire communities which virtually perpetuate segregation
- 3. <u>Large lot single family zoning</u> and <u>neighborhood review boards</u> are the tools of NIMBYISM (Badger, 2019) and are exclusionary zoning and regulations.

12

- 4. <u>Rent Control</u> originally designed to keep and allow low-income rentals available in expensive markets (California and New York) have resulted in:
 - Rundown, often poorly-maintained residential projects
 - High-crime locations
 - A secondary market for subleasing
 - <u>Act as warnings to private developers</u> that rents can only rarely be raised to cover repairs and increasing cost/year (seldom known by tenants or politician, rent is made up of 40-50% expenses and repairs in new multifamily projects and more in older rental projects)
 - Structured to keep rents low, rent controls are designed to reduce further projects from being built, financed or approved
- 5. <u>Parking requirements (2 spaces/unit)</u> in most cities are a simple regulation that makes all inner-city's affordable apartments, condos, and small homes, etc. totally unaffordable. Should also be pointed out that most homeless and "lowincome" families either have no car, or are living in it, and use public transportation when transportation is available and needed
- 6. <u>Low-living units per acre restrictions</u>/low-density policies serve to block most innovative and affordable housing developments that would be profitable to private developers and less costly to public housing agencies. Examples are as follows:
 - Higher density multifamily and condo projects reducing their unit size from current average sizes of 920 sq. ft. to 460 sq. ft. (see table) would

solve many supply pressured markets and generate high market return

to developers/investors

		Total		Half
Number of Properties		3,033		
Number of Units		819,095		
Avg. No. of Units/Property		270		
Avg. No. of Square Feet/Unit		933		466.50
Turnover rate in %		51%		
	\$ Per Unit	\$ Per Sq. Ft.	\$ of GPR	
Revenues				
Gross Potential Rent (GPR)	15,822	16.95	100.0%	
Rent Revenue Collected	14,629	15.67	92.5%	
Losses to Vacancy	939	1.01	5.9%	
Collection Losses	79	0.09	0.5%	
Losses to Concessions	175	0.19	1.1%	
Other Revenue	914	0.98	5.8%	
Total Revenue	15,543	16.65	98.2%	
Rent Price per Unit/year		\$15,814.35		\$7,907.18
Rent Price per Unit/month		\$1,317.86		\$658.93

Table 3: Individual Meter and Recovery System Properties

- 7. Low (high restrictions) urban construction, policies to protect, preservation densities, and local environmental rules
- 8. Extremely long periods of time to have zoning, planning and specific project approvable (2-5 years) which act as deterrents for financing, vast changes in housing market changes, and encourages other uses and buyers to buy out the low-income project developers
- 9. <u>Political wrangling, pressures and even corruption</u> to stop projects and block public financing, government subsidies and equity participants

- Aggressive, excessive and expensive building standards, codes, and standards imposed on what should be basic but safe housing codes as an additional deferent to block projects bureaucratically and economically.
- 11. Organized labor and unions can require project construction to be union labor at uneconomic costs
- 12. Local lawsuits to block projects filed by local residents to tie up and kill proposed low income or affordable house.

Methods to Have the Private Market Developers Increase the Supply of Homeless and Affordable Housing Supply through Innovations and Traditional Approaches

- <u>Governments should enforce fair housing laws and antidiscrimination laws</u> and attack exclusionary zoning practices by filing federal law suits against cities, counties and states
- Public and private marketing and promotion of overcoming NIMBYism (Not in My Backyard) anti neighborhood change or increasing housing density proposal. (The city of San Antonio overcame neighborhood resistance by marketing a vision of an accessible, affordable community that was "appropriate" for veterans and wounded warriors (Texas Apartment Association Magazine, 2019)
- 3. Increasing and significant expansion (increase the tax credits 50%) of the <u>highly successful low-income housing tax credit</u> (U.S. program). Low income being defined as targeted residents having incomes of 60% of county 's medi and income. The federal tax and sometimes local, attracts private investments from high tax bracket individuals and companies (Terwillger, 2018)
- 4. <u>Reduce otherwise exclusionary and arbitrary excessive building codes</u> that only allow expensive building materials. This should be attacked legally and unbiased researchers should conduct comparative structurally sound materials, standards and costs from city to city in each state. Innovative construction materials and designs can reduce costs by 50% (shipping container homes)

- 5. <u>At least one city has marketed and passed special sales tax for Los Angeles</u> <u>County's 58,936 homeless population and serve the city's 36,300 homeless</u> with services costing and funded with \$355 million each year, nearly 10,000 per individual in services (Cowan, 2019). It would seem that level of spending could be used to have private developers to build modest but functional housing and retire bond debt quickly
- 6. <u>The zoning and Home Owner Association's term "single family home" needs</u> <u>to be redefined by the courts and federal agencies</u> to include multigenerational families in one (1) residential unit. The reality is, worldwide, multiple generational families in one home is the rule rather than exception
- 7. <u>The formal marketing and zoning or allowed uses of home, as boarding houses as practical approaches for extra income, shared expenses, affordable rents (room and board) for unrelated parties.</u> Safety standards must be maintained but not prohibitive in nature. Historically in England, the only way to keep a grand mansion for the widows was to rent out rooms to unrelated strangers to pay local taxes and maintenance with the highest and best use of the real estate achieved. Meals and social interactions were also frequently achieved and additional income generated
- Allowing tent dwelling homeless individuals and families to have camps on public lands has two (2) positive aspects: (1) allows public to focus on the size of the housing crisis and (2) keeps trespassing and arrests down on private lands

- <u>"High land costs" arguments/excuses</u> can have counter arguments by allowing higher density developments and smaller units of housing per acre
- 10. <u>Reducing the public's housing consumers perception by marketing</u> of what is "acceptable" housing (both ownership and rentals) and levels of expectation is a critical and important massive education and marketing objectives. New apartment averaging 964 sq. ft. and new home averaging 1850+ sq. ft. are simply oversized for the affordability and income relative of housing consumers (Note: why 37% of all millennials age 21 43 years old are living with their parents?)
- 11. <u>The public's general stigma and discriminations of mobile homes, mobile home parks and modular housing projects</u> as acceptable affordable housing, in all markets needs to be implemented by federal incentives, federal money hammer and litigation
- Small lot developments, 25 feet x 70 feet designed for 600 900 sq. ft.
 cottages need to be marketed and developed to meet the huge housing,
 affordable housing demand and realities in the marketplace
- 13. Equal imposition and treatment under the law in terms of building codes needs to be either <u>enforced</u> or <u>abandoned</u> on old inner-city houses. Imposed regulations, repairs and building standards for rent houses and apartments are not enforced against owner occupied homes. This discrimination against rental units is not equal treatment under the law (U.S. Constitution). Federal officials should protect the rights of rental unit owners with equal building codes and standards of all homes in the market areas

- 14. <u>Allowing owners and potential affordable home purchasers</u> and renters to count Airbnb income towards qualifying in ratios for loans could make ownerships possible
- 15. <u>Reducing the loan qualifying ratios for affordable home loans</u> where there is a shortage of homes and greater demand than supply, would reduce the loan loss ratio as buyers would be readily available to take over the loans and payments in the events of default, down payments and internet rates could remain below market due to lower risk and high demand. U.S. veterans can qualify for homes with \$1 down and 50% of income to mortgage payments
- 16. America's 2019 Opportunity Zone Development Incentives and federal tax breaks that allow valuable <u>capital gains</u>, <u>tax breaks</u> and <u>future tax abatements</u> on <u>new developments</u> in poor areas, requires area residents to have incomes that are 37% of median zip code family incomes. This 2019 program is designed to attract capital and low-income projects to house inner-city poor areas and regrade whole neighborhood. There have been allegations of some abuses, however increases in affordable housing are expected
- 17. <u>Kit homes that were very popular and classic affordable homes in 1912</u> (Sears Catalog, 1912) were delivered to homesites and only required a lot and labor. The basic kits ranged from \$191 for 2-bedroom, 320 sq. ft. homes to 1183 sq. ft. for 1945 which included delivery, which 1\$ back then is equal to \$26.45 in today's dollar (See Exhibit 4 and 5). Amazon now offers home kits for \$35,000 delivered to the site and can be constructed in two days (Joyce, 2019).

- 18. <u>Squatters camps are likely to increase</u> as a housing option in 2019 2024 due to the estimated 16 million migrants and immigrants on the move today in the world. While considered temporary housing, many of these camps are homes for decades
- Smaller lower cost housing projects for <u>258 million people</u> that are currently living outside of the country where they were born (Hill, 2018)
- 20. <u>Illegal townships/squatters' camps in South Africa</u> are home to millions fleeing Zimbabweans and Mozambicans. These camps are likely long-term in nature and have little to no safe water or sewer systems and no solution seems to be evident long-term
- 21. <u>America's new 2019 opportunity zone federal tax incentives</u> (Drucker and Lipton, 2019) are funneling billions of otherwise due capital gains taxes, into housing projects in poor areas (family incomes cannot be greater than 37% of the median counties income)
- 22. <u>Tiny house and travel trailer</u> developments with well-designed, high-density developments would be extremely affordable and allow up to forty living units per acres if allowed by local or county governments, lots could either be purchased or rented per month for personally owned houses or travel trailers
- 23. <u>Allowing government subsidies and payments for public housing to apply</u> <u>toward the purchase of a residential over 20 years</u> could reduce government housing expenses long-term and build pride for equity and ownership for inner-city projects (Baen and Hodge, 1989)

20

Conclusion

There are realistic affordable housing and ownership options and huge opportunities for private developers to profit and the standard of living for potential owners and renter to increase. Given new latitudes and altitudes by city and federal governments, new prioritizing and the need for safe, conservative and affordable housing, over "no change" and exclusionary, discriminating zoning, building codes and "status quo" need to be marketed worldwide@

References

Badger, E. (2019). Trump Aims to Cut Rules That Block New Housing. *New York Times*, p. 1

Badger, E. (2017). When Housing Is a Global Asset. New York Times

Baen, J. & Hodge, R. (1989). Cracking Urban Decay in Dallas, Texas – Hope for the Future without More Federal Monies. *A White Paper*

Baum-Snow, N. & Marion, J. (2009). The effects of low income housing tax credit developments on neighborhoods. *Journal of Public Economics*, 93 (2009) 654-666

Control Freak (2019). National Apartment Association Magazine Units

Cowan, J. (2019). Homeless populations are surging in Los Angeles, here's why. *New York Times*, p. 1

Drucker, J. & Lipton, E. (2019). Tax break is born to rich – Meant to lift poor areas, tax break is born to the rich. *New York Times*

Henricks, M. & Stromberger, C. (2019). *Texas Apartment Associations Units Magazine*, p. 105 – 116 Hill, A. (2018). Migration: how many people are on the move around the world? *The Guardian*, retrieved from
https://www.theguardian.com/news/2018/sep/10/migration-how-many-people-are-on-the-move-around-the-world

Hill, J. (2018). A New Home for \$90,000? Manufactured Housing Is Making a Comeback. *Bloomberg*

Hoyt, D. (2019). U.S. Barriers to Apartment Construction Index. *National Apartment Association Magazine Units*, p. 38

Howell, K. (2017). Building empowerment in market-based redevelopment: changing paradigms for affordable housing and community development in Washington, DC., *Community Development Journal*, 52(4), 537-590, pp. 573-590

Joyce, K. (2019). Amazon customers can buy a tiny home for less than \$36,000 along with free shipping. *FOXBusiness*

Munger P. & Smith, L. (2019). Owners and Employees Feeling the fray of Labor Constraints. *National Apartment Association Journal Units*, p. 26-33

National conference on ending homelessness, (2019). Washington D.C. (Proceeding) Oreskes, B. (2019). California has the most homeless people of any state. But L.A. is still a national model! *Los Angeles Times*, p.1

Parker-Pope, T. (1993). How Can Downtown Dallas Be Saved – Interview with Professor John Baen. *The Texas Journal, Wall Street Journal*

Palm, M. & Niemeier, D. (2017). Achieving Regional Housing Planning
Objective. *Journal of the American Planning Association*, 83(4), DOI:
10.1080/01944363.2017.1368410

Sears Catalog (1912), p. 12

Shaffer, B. Affordable Housing in the Big City. *Harvard Kennedy School Review*, p. 40

Terblanche, N.S. (1990). Lincoln University, Christchurch, New Zealand. Edited by John S. Baen, Ph.D. *Australian Real Estate Educators Conference Proceeding*, p. 120

Terwilliger, J. R. (2018). Solving the Affordable Housing Crisis: The Key to Unleashing America's Potential. *Journal of Affordable Housing and Community Development Law*, 10842268, 2018. Vol. 26 issue 2 The NAHMA Affordable 100 (2019). *The National Affordable Housing* Management Association Units Magazine

Tighe, J. R. (2010). Public Opinion and Affordable Housing: A Review of the Literature. *Journal of Planning Literature*, 25(1) 3-17

Tillyer, M. and Walter, R. (2019). Low income housing and crime: the influence of housing development and neighborhood characteristics. *The Journal of Crime and Delinquency*. 67(7).

U.S. Census data 2010 and various updates

Woo, A., Joh, K. & Zandt, S. V. (2015). Unpacking the impacts of the lowincome housing tax credit program on nearby property values. *Urban Studies Journal*, 53(2) 2488-2510

Exhibit 1: Table 1: Relative Housing Options, Realties, and Costs in the

World Housing Markets and Various Risks to the Occupants/Users

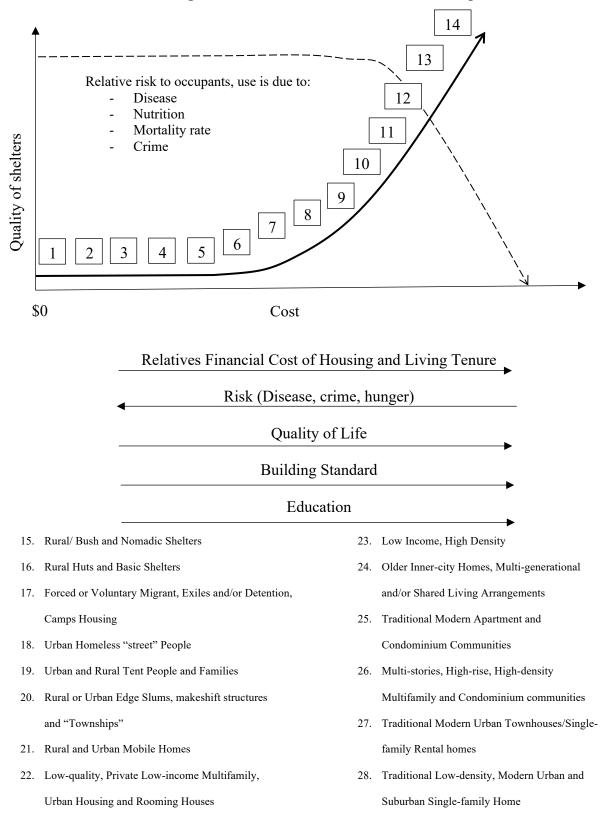
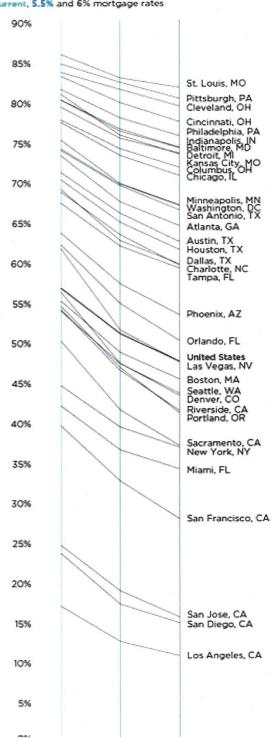


Exhibit 2: Homes Affordability for 49 U.S. Cities 2018



As rates rise, homes fall out of reach Share of homes affordable for a median-income household at current, 5.5% and 6% mortgage rates

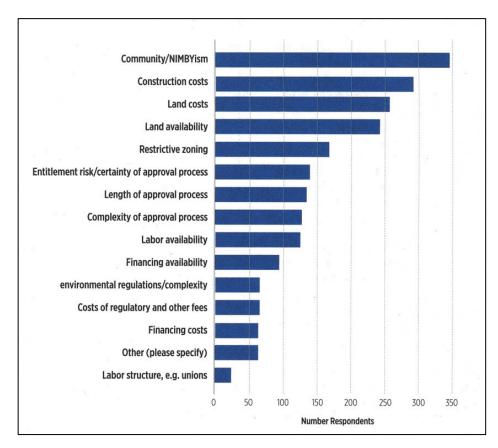


Exhibit 3: U.S. Most Significant Issues Impacting Multifamily Development (




Exhibit 4: Sears Catalog, 1912 #1

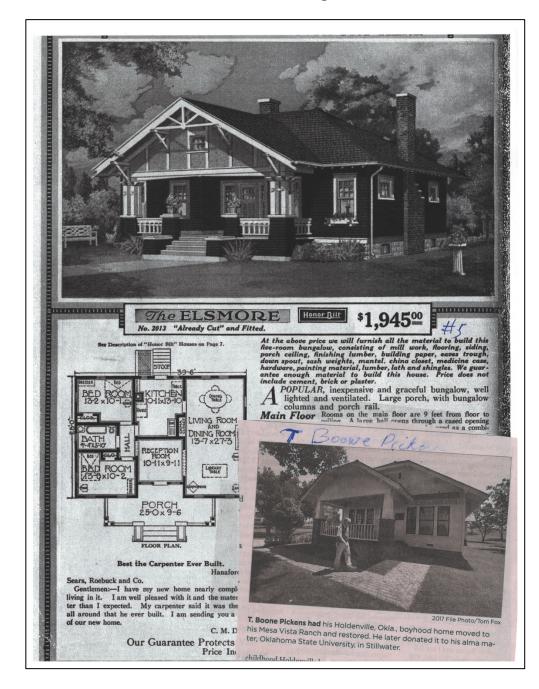


Exhibit 5: Sears Catalog, 1912 #2